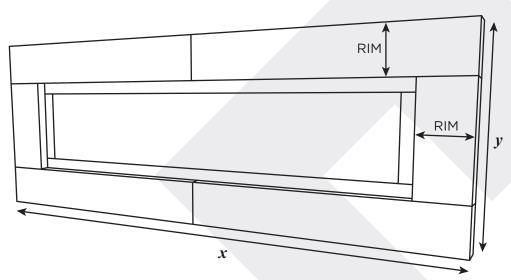


Concrete Fireplaces & Burners



108" Titan PLUS





SPECIFICATIONS*

SIZE	DIMENSIONS**	RIM	BURNER
108	3343 x 1219 x 50	300	2413 x 162

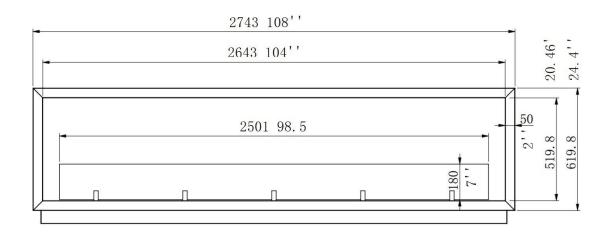
*All dimensions in millimetres **Length (x) x Height (y) x Depth (z)

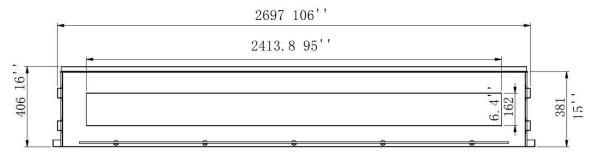


Concrete Fireplaces & Burners

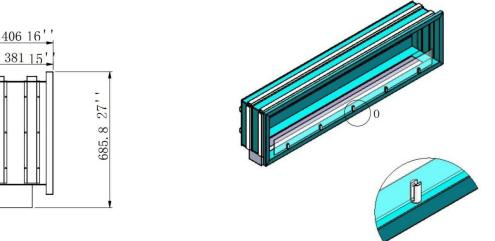


108" Stainless Steel Firebox Manual Burner





TOP VIEW P-P



662.8 26

LUNAR RANGE

Concrete Fireplaces & Burners



Manual Burner Specification

Features:

Ventless - no chimney, no gas or electric lines required. Easy or no maintenance required. Insulated double layer 3mm stainless steel construction. Low heat transfer - safe ZERO clearance easy Installation.

Dimensions: H 27" x W 108" x L 16" Colour Available: Black/Silver

Smart Burner Features:

Capacity: 28 Litres Consumption: 2.3 Litres per hour Flame Length: 2278mm Burning Time: 12 Hours Heat Output: 15333 KW/H

Whats Included:

Fireplace Insert: 1pc 96" Manual Burner: 1pc Glass: 1pc Glass Brackets: 4pcs PP Funnel: 1pc Lighting Rod: 1pc Users Manual: 1pc



COLOURS & TEXTURES




Standard COLOUR Range

Our 'Standard' range of colours comprises 7 popular colours which are shown below. We have an additional range of bespoke colours available, another 17 colours which are available for download in the colours and textures section on our website. Please note that whilst the swatches below are representative of the colours, each colour has an individual quality and finish. Please ask for more details.




Standard **TEXTURE** Range

Our 'Standard' range of textures comprises 5 popular finishes which are shown below. Please note that whilst the swatches below are representative of the textures, each texture has an individual quality and finish. We can also create bespoke textures based on your requirements. Please ask for more details.



Smooth



Boardform



Natural



Textured



Sandblasted